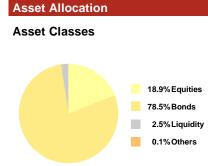


# **INCOME REAL - USD**

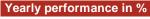
# Investment plans Liechtenstein, Plan No. 127 Quarterly Report, 01.07.2019

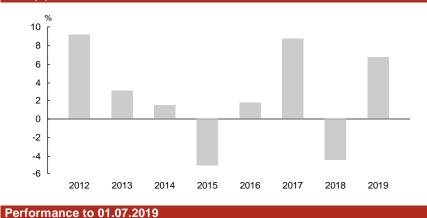
#### **Investment Goal**

The investment is dominated by dollar securities. The proportion of the bond funds exceeds the proportion of the equity funds clearly. Due to the repartition of the investment over different funds of renowned investment companies, strong price fluctuations can be avoided. The objective is to generate an attractive performance at small risk.



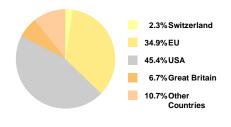
Investment Plan informations	
Plan number	127
Inception	01.10.2007
Strategy	INCOME
Currency	USD
Average management fee	1.14%
Issuing commission	2.75%
Average Total Expense Ratio (TER)	1.31%
Customer service	+41 58 472 44 44
Homepage	www.fortuna.li



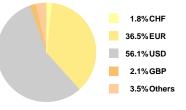


Ferrormance to 01.07.2	019		
Year to Date (YTD)	6.8%	1 year	4.7%
3 years	7.9%	Ø 3 years	2.6% p.a.
5 years	3.5%	Ø 5 years	0.7% p.a.
7 years	19.7%	Ø 7 years	2.6% p.a.
Since inception (01.10.2007)	29.1%	Ø since inception	2.2% p.a.

### **Country Allocation**



## **Currency Allocation**



Composition						
Name of fund	Unit	WKN	ISIN	Currency	Volume (Mn CHF)	Ratings/Rankings
FORTUNA Europe Balanced Fund EUR	40%	964915	LI0009543526	EUR	48.2	Morningstar: ***
Schroder ISF US Dollar Bond A Acc	25%	933417	LU0106260564	I USD	750.3	Morningstar: ***
JPMF - US Bond Fund - A (acc.)	25%	987585	LU0070215933	B USD	209.0	Morningstar: **
UBAM - AJO US Equity Value	5%	921802	LU0045841987	V USD	191.7	Morningstar: *
JPMF - Emerging Markets Equity Fund - A (acc.) USD	5%	A0DQHY	LU0210529656	S USD	7'579.9	Morningstar: *****

This product flyer and the figures and explanations contained therein are for general information purposes only and do not contain an individual recommendation nor personal investment advice. To establish your specific investment requirements and preferred levels of risk, we advise you to consult your advisor.

The performance is calculated on the basis on a unit-linked insurance financed through a single premium payment. Regular premiums result in other performance figures because of the different timing of the investment. Historic performance data are furthermore no guarantee of future returns. The future performance of investments cannot be deduced from previous market development, i.e. the value of an investment may fall as well as rise. The prices used to calculate performance correspond to the inventory values published by the fund management companies at the beginning of the month, plus or less any commissions.

Fortuna Life Insurance Limited Vaduz is unable to guarantee (explicitly nor implicitly) that the published information and opinions are accurate, complete and up to date. Only the sales prospectuses for the individual funds and the General Policy Conditions are binding.